

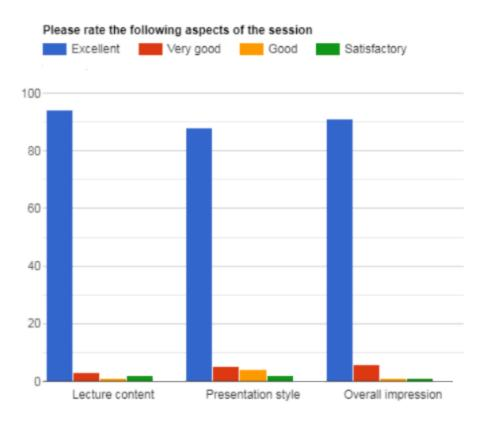
## **Summary Feedback**

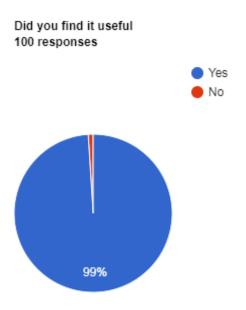
## ST1 – ST4 Teaching Programme 2023

DKT FRCR 2B Practice Viva Essentials of Cardiac Imaging for FRCR Exam(Session 37) (19<sup>th</sup> October 2023) Delivered By: (Samavia Raza)

## Summary Points:

- ST1-ST4 teaching programme 2023 FRCR 2B Practice Viva Session 37: 2 hours teaching time
- Total Attendees: 316 from 36 Countries (Algeria, Australia, Bahrain, Bangladesh, Brunei, Dominica, Egypt, Hong Kong, India, Iran, Iraq, Ireland, Jordan, Kenya, Kuwait, Malaysia, Malta, Nepal, Nigeria, Oman, Pakistan, Poland, Qatar, Saudi Arabia, South Africa, Sri Lanka, Sudan, Swaziland, Trinidad and Tobago, Türkiye, UAE, Uganda, UK, Yemen, Zambia, Zimbabwe).
- Total feedback received from 100 participants





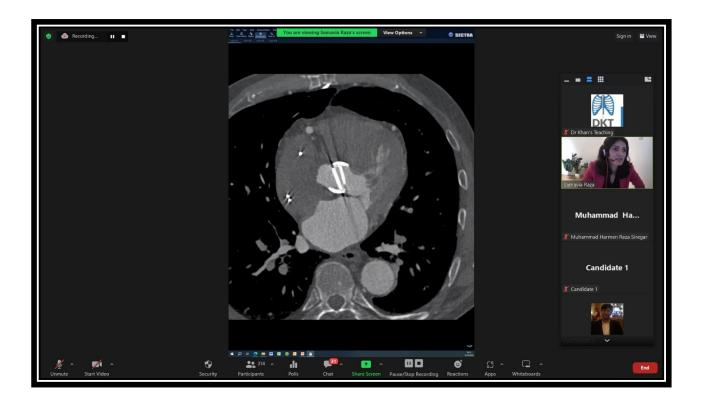
## **Testimonials**

- Excellent session, very useful! I have something to build on now from what I learnt today (UK).
- Amazing session. Great cases and the examiner made things so much easier. Looking forward to more sessions with ma'am (India).
- Brilliant session on cardiac imaging, and I particularly learnt a lot from cardiac MR cases as it's not something I've reported or seen much of (UK).
- Overall excellent and very helpful (UK).
- Excellent cases (Algeria).
- Difficult topic with case based approach made it easy to understand (Pakistan).
- Knowledge of the speaker and discussion of cases have a deeper insight into cardiac imaging and approach for FRCR vivas (UK).
- I liked the common clinical scenarios. We have not lot of exposure to cardiac imaging. So good to have a look (UK).
- Excellent cases and discussion (Egypt).
- Good cases and very well explained (India).
- Brilliant session (Iraq).
- It is useful and helpful (Türkiye).
- Interesting cardiac cases and nice explanation (Saudi Arabia).
- Good images (South Africa).
- Everything was useful (Jordan).
- "Cardiac excellent cases" (UK).
- Cases selection and discussion was useful (UAE).
- Very useful for me since I have not been exposed to much cardiac imaging (Sri Lanka).

- All good (Pakistan).
- Very informative (Oman).
- Explanation was sueful (Egypt).
- Good cases (UK).
- There were different modalities to enable us appreciate the various appearances of pathology, and even normal anatomy (Nigeria).
- I liked the new concepts (India).
- The teaching was useful (Nigeria).
- All aspects were excellent (Pakistan).
- Great (Pakistan).
- I liked the things that I didn't know (UK).
- Cases and explanations were very useful (India).
- I liked the mixture of CT and MRI imaging, immediate feedback given in each case (South Afrcia).
- Learn lot about cardiac imging it is very valuble (Sri Lanka).
- I liked the excellent high resolution images (Sudan).
- Very good cases, and explanations (Malta).
- All are good (Yemen).
- Teaching material was useful (UAE).
- Very good cases (Egypt).
- Brilliant session (Pakistan).
- I liked the important teaching points (UAE).
- I liked the knowledge of the speaker regarding the subject matter (India).
- Improve my knowledge (Indonesia).
- Interactive session (Nigeria).
- Good mix of cases including textbook diagnoses, anatomical variants, congenital, postsurgical, and medical emergencies like MI and dissection (UK).
- Perfect (Saudi Arabia).
- Excellent (Egypt).
- Impressed (UK).
- Perfect (Jordan).
- Very informative (UAE).
- It was very enlightening (Nigeria).
- Really nice and insightful (India).
- Excellent session (Pakistan).
- Excellent material on common cardiac imaging conditions (Zimbabwe).
- Brilliant (South Africa).
- Excellent content (Sri Lanka).
- Good (Malta).
- Excellent teaching session (Algeria).
- Excellent, eye opener (Nigeria).
- Very good lecture (India).
- Great session (UAE).
- Learned many new things but still looks difficult (Saudi Arabia).

• "Please rebroadcast this viva session recording so we can watch it again and gain the learning points. In one day it's information overload but watching again we can reinforce those learning points. More teaching sessions on cardiac imaging, and basic cardiac MRI is very much needed and highly requested. Please can DKT team arrange something with Dr Raza for this" (UK).





DKT FRCR 2B Practice Viva - Essentials of Cardiac Imaging for FRCR Exam(Session 37)

Z Zoom Meeting You are viewing Samavia Raza's screen View Options 🗸	- 0 ×
Usmaan Bhatti Wiew Muhammad Ha 🕥	<ul> <li>Participants (219)</li> </ul>
🗶 Usmaan Bhatti Samavia Raza 💦 🖉 Dr. Khan's Teaching 🖉 Muhammad Harmen R	Q Find a participant
2 Osmaan bhatti Jaanana kaza 2 On kinan siteatuning 2 Mittianinia nameri k	UB Usmaan Bhatti (Me) 🥢 💋
V Necolung	
	Dr Khan's Teaching (Host) 💿 🔏 💋
	SR Samavia Raza (Co-host) 🖪 👁 🚽 🗔
	C1 Candidate 1 (Co-host) 🕢 🖉 🌿
RCR curriculum	
	CANDIDATE 2 (Co-host) 💿 🚀 🗖
Million BackMargAnda Bacy Million Constantion for Education regions III Anno. Back State Stat	. × 🖉 🖊
12. Condex selfalogy Condex selfalogy Condex selfalor Condex selfa	Invite Unmute Me
Controlling will be characterised that and a second seco	
E contra paravetera E honing de antiny se paraging monte hones parties D'anting tables paragine de l'anno paraging ser en a fina (Dr. L. lign)	Meeting Chat
ja na vyvelih inni kapana konstrukti na kapa poli instrukti v Janovne stratu anaglada paja. (On Li, Li kan 1 instrukti na kana kapana politika na kapana politika politika politika politika politika politika politika politika Kanada politika	Dr.Sarfaraz Shaikh to Everyone 18:33
Citation I spectrum a mapping participation constance of themes participation of CoNL/Train 1 recompose in the set of comparison of comparison participation of the comparison of the compariso	DS sound not clear
finition finite (2) and Villempination and equiption for common animation and (2) (A) (also) Packward (along pacing) Parameters and apply (an parent) Salary	You to Dr Khan's Teaching (Direct Me 18:34
Applichten Rearlingersterers polities. UPU. 1.1.1 Reserved Holos AD Holing UPU. 1.1	UB Please make me co-host. Jzk
Opensystation expeription (approximation approximation)         OPL (4           Invite animal approximation         OPL (A.11	다 @ …
Variantemente (1912) (1912) Communication (1914) (1912) Communication (1914) (1912)	
Closer informationance where spectrum OPULISSE Opulies Opulie	
	2 Who can see your messages? Recording On
	To: Dr Khan's Teaching  (Direct Message)
	Type message here
🎉 A 🌠 A 🎎 219 A 🗭 A 🚹 😅 A 🕃 🗔 🚥 🚛	
Unmute Start Video Participants Chat Share Screen Reactions Apps Whiteboards More	₯ Ҁ, ヾ 凸 ☺ …
🖷 🔎 🛱 🙀 Task Manager 🖕 🍎 Launch Meeting - Zoo 📓 👝 Zoom 🗖 Zoom Meeting	へ 🎟 腐 🕸 🥔 🏕 📰 ENG 18:35 19/10/2023

======XX======XX=========